

Child Care in

Chelan County



August 2015

Child Care Aware of Washington

Our mission is to support families and caregivers, shape policy, and build communities that promote the learning and development of children and youth throughout Washington State through a strong statewide network of local child care resource and referral programs.

Since 1989, our regional member programs and statewide Family Center have enhanced the quality of child care and helped families by:

- Delivering training, technical assistance, & consultation to child care providers
- Supplying families with consumer education & referrals for child care

(formerly the Washington State Child Care Resource & Referral Network)

Chelan County

is served locally by

Child Care Aware of Central Washington

a program of Catholic Family & Child Service

5301 Tieton Dr. Suite C Yakima, WA 98908-3478

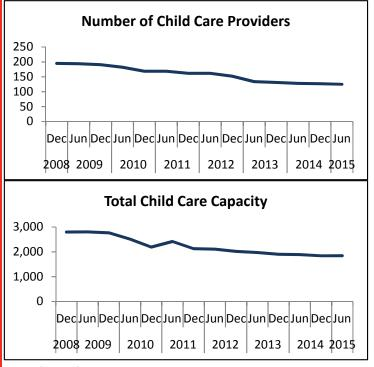
http://ccrrcentralwa.org/

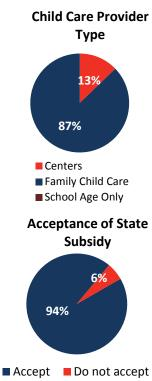
877.965.7109

Trends in Child Care

In most parts of Washington, the number of child care providers has dropped over the past few years while the total capacity for children has been relatively stable since June 2014.

In Chelan County, the number of child care providers has dropped from 195 with capacity for 2795 children in 2008, to 125 providers with capacity for 1844 children in June of 2015.*





Early Achievers

Early Achievers is Washington's **Quality Rating and Improvement System** (QRIS), which gives training, technical assistance, coaching, awards, scholarships, and other benefits to child care providers **to improve the quality of their care**.

Statewide, 2,758 child care providers have joined since July 2012.

Approximately 65% of licensed child care providers in Chelan County are enrolled in Early Achievers. Early Achievers will provide families with valuable child care program quality information so they can make informed child care choices.

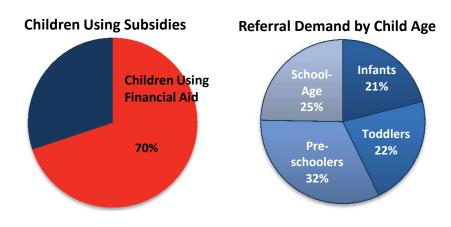
Early Achievers (QRIS) Participation			
Child Care Centers	6		
Family Child Care	75		
Head Start & State	3		
Preschool Sites	5		
Start Date	7/1/13		
Enrollment as of	8/26/15		

Demographics	
Population ¹	
Total Population in 2014	74,300
Change since 2010	1,847
Children under 5 yrs	4,741
Children under 15 yrs	14,782
K-12 Enrollment ²	13,191
Economics % of children under 18 living in poverty ³	23%
% of children under 6 w/ all parents working ⁴	41.7 to 57.5%
Median Household Income ¹	\$49,296
Unemployment Rate⁵	4.4%

Helping Families Find Child Care in 2015

In FY2015, Child Care Aware of Washington programs helped 16,027 families find child care providers matching their unique needs.

In Chelan County alone, we helped 167 families with 272 children in need of child care to search for matching providers 256 times.



Compensation in 2012

Comparison of Average Annual Salary/Income ⁶			
Child Care Center Teacher	\$23,280		
Child Care Center Director	\$29,988		
Family Child Care Provider (Gross Earnings)	\$26,732		
K-12 Teacher ⁷	\$52,786		

Contact Child Care Aware of Washington

1551 Broadway, Ste 300 Tacoma, WA 98402 866.416.4321

Monthly Cost of Child Care in 2015

Centers	Median Cost	75th Percentile	State Subsidy	Median Cost
		Cost	Rate	as a % of Median Income
Infant	\$724	\$823	\$682	18%
Toddler	\$637	\$698	\$574	16%
Preschool	\$633	\$676	\$542	15%
School Age	\$429	\$455	\$510	10%

Family Child Care	Median Cost	75th Percentile Cost	State Subsidy Rate	Median Cost as a % of Median Income
Infant	\$581	\$650	\$581	14%
Toddler	\$542	\$585	\$505	13%
Preschool	\$507	\$542	\$505	12%
School Age	\$325	\$451	\$449	8%

Data Sources:

Most data is from Child Care Aware of Washington. More data and full citations are available at http://wa.childcareaware.org.

Note: Child care provider income is regional data, not county-specific. Chelan County is in DEL Region 1 which includes: Adams, Asotin, Chelan, Douglas, Ferry, Garfield, Grant, Lincoln, Okanogan, Pend Or., Spokane, Stevens, Whitman.

^{*}Includes licensed child care (centers and family child care) and exempt school-age programs only

¹Washington State Office of Financial Management, 2014

²Office of the Superintendent Public Instruction, October Enrollment Report, 2014-2015

³U.S. Census Bureau Small Area Income and Poverty Estimates, 2013

⁴U.S. Census Bureau American Community Survey, 2013

⁵Washington State Employment Security Department; U.S. BLS, Local Area Unemployment Statistics, 2015 (not seasonally-adjusted)

⁶Department of Early Learning & Washington State University, Washington State 2012 Child Care Survey

⁷Office of the Superintendent Public Instruction, K-12 Data and Reports Builder, 2012-2013