

Child Care in

Lewis County



August 2015

Child Care Aware of Washington

Our mission is to support families and caregivers, shape policy, and build communities that promote the learning and development of children and youth throughout Washington State through a strong statewide network of local child care resource and referral programs.

Since 1989, our regional member programs and statewide Family Center have enhanced the quality of child care and helped families by:

- Delivering training, technical assistance, & consultation to child care providers
- Supplying families with consumer education & referrals for child care

(formerly the Washington State Child Care Resource & Referral Network)

Lewis County

is served locally by

Child Care Aware of Southwest Washington

a program of Educational Service District 112

2500 NE 65th Ave Vancouver, WA 98661

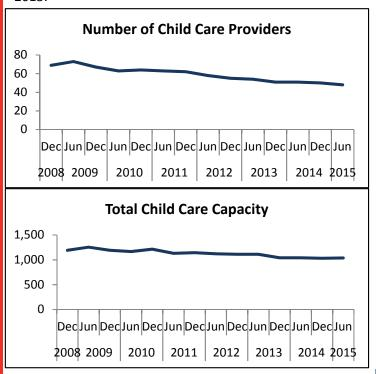
http://web3.esd112.org/ccfs

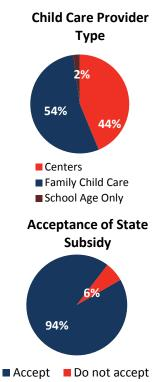
877.414.0071

Trends in Child Care

In most parts of Washington, the number of child care providers has dropped over the past few years while the total capacity for children has been relatively stable since June 2014.

In Lewis County, the number of child care providers has dropped from 69 with capacity for 1192 children in 2008, to 48 providers with capacity for 1039 children in June of 2015.*





Early Achievers

Early Achievers is Washington's **Quality Rating and Improvement System** (QRIS), which gives training, technical assistance, coaching, awards, scholarships, and other benefits to child care providers **to improve the quality of their care**.

Statewide, 2,758 child care providers have joined since July 2012.

Approximately 38% of licensed child care providers in Lewis County are enrolled in Early Achievers. Early Achievers will provide families with valuable child care program quality information so they can make informed child care choices.

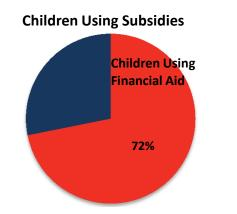
Early Achievers (QRIS)				
Participation				
Total	23			
Child Care Centers	12			
Family Child Care	5			
Head Start & State	6			
Preschool Sites				
Start Date	1/13/13			
Enrollment as of	8/26/15			

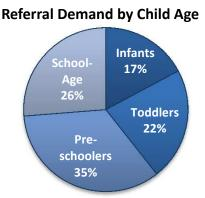
Demographics	
Population ¹	
Total Population in 2014	76,300
Change since 2010	845
Children under 5 yrs	4,409
Children under 15 yrs	13,869
K-12 Enrollment ²	11,773
Economics % of children under 18 living in poverty ³	26.3%
% of children under 6 w/ all parents working ⁴	53.6 to 65%
Median Household Income ¹	\$43,381
Unemployment Rate⁵	8.3%

Helping Families Find Child Care in 2015

In FY2015, Child Care Aware of Washington programs helped 16,027 families find child care providers matching their unique needs.

In Lewis County alone, we helped 128 families with 199 children in need of child care to search for matching providers 170 times.





Compensation in 2012

Comparison of Average Annual Salary/Income ⁶			
Child Care Center Teacher	\$23,580		
Child Care Center Director	\$27,288		
Family Child Care Provider (Gross Earnings)	\$32,951		
K-12 Teacher ⁷	\$53,685		

Contact Child Care Aware of Washington

1551 Broadway, Ste 300 Tacoma, WA 98402 866.416.4321

Monthly Cost of Child Care in 2015

Centers	Median Cost	75th Percentile Cost	State Subsidy Rate	Median Cost as a % of Median Income
Infant	\$737	\$758	\$765	20%
Toddler	\$650	\$675	\$657	18%
Preschool	\$585	\$607	\$574	16%
School Age	\$576	\$600	\$561	16%

Family Child Care	Median Cost	75th Percentile Cost	State Subsidy Rate	Median Cost as a % of Median Income
Infant	\$628	\$650	\$645	17%
Toddler	\$620	\$676	\$561	17%
Preschool	\$550	\$602	\$561	15%
School Age	\$516	\$575	\$533	14%

Data Sources:

Most data is from Child Care Aware of Washington. More data and full citations are available at http://wa.childcareaware.org.

Note: Child care provider income is regional data, not county-specific. Lewis County is in DEL Region 6 which includes: Clallam, Clark, Cowlitz, Grays Hbr, Jefferson, Klickitat, Lewis, Mason, Pacific, Skamania, Thurston, Wahkiakum.

For more information, go to http://wa.childcareaware.org

^{*}Includes licensed child care (centers and family child care) and exempt school-age programs only

¹Washington State Office of Financial Management, 2014

²Office of the Superintendent Public Instruction, October Enrollment Report, 2014-2015

³U.S. Census Bureau Small Area Income and Poverty Estimates, 2013

⁴U.S. Census Bureau American Community Survey, 2013

⁵Washington State Employment Security Department; U.S. BLS, Local Area Unemployment Statistics, 2015 (not seasonally-adjusted)

⁶Department of Early Learning & Washington State University, Washington State 2012 Child Care Survey

⁷Office of the Superintendent Public Instruction, K-12 Data and Reports Builder, 2012-2013