

Child Care in

Pierce County



August 2015

Child Care Aware of Washington

Our mission is to support families and caregivers, shape policy, and build communities that promote the learning and development of children and youth throughout Washington State through a strong statewide network of local child care resource and referral programs.

Since 1989, our regional member programs and statewide Family Center have enhanced the quality of child care and helped families by:

- Delivering training, technical assistance, & consultation to child care providers
- Supplying families with consumer education & referrals for child care

(formerly the Washington State Child Care Resource & Referral Network)

Pierce County

is served locally by

Child Care Aware of Tacoma-Pierce County

a program of Child Care Resources

1501 Pacific Ave Ste 305 Tacoma, WA 98402

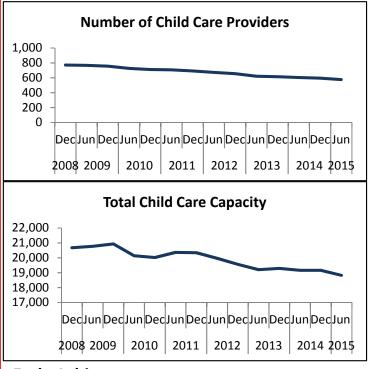
http://www.childcare.org/

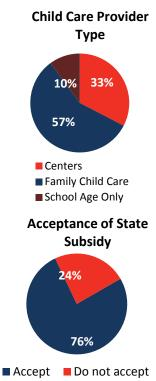
253.591.5471

Trends in Child Care

In most parts of Washington, the number of child care providers has dropped over the past few years while the total capacity for children has been relatively stable since June 2014.

In Pierce County, the number of child care providers has dropped from 772 with capacity for 20,679 children in 2008, to 577 providers with capacity for 18,824 children in June of 2015.*





Early Achievers

Early Achievers is Washington's **Quality Rating and Improvement System** (QRIS), which gives training, technical assistance, coaching, awards, scholarships, and other benefits to child care providers **to improve the quality of their care**.

Statewide, 2,758 child care providers have joined since July 2012.

Approximately 41% of licensed child care providers in Pierce County are enrolled in Early Achievers. Early Achievers will provide families with valuable child care program quality information so they can make informed child care choices.

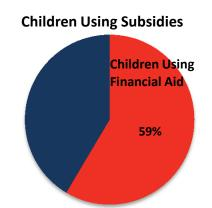
Early Achievers (QRIS)			
Participation			
Total	252		
Child Care Centers	104		
Family Child Care	109		
Head Start & State Preschool Sites	39		
Start Date	7/1/12		
Enrollment as of	8/26/15		

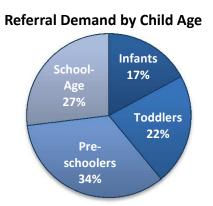
	-
Demographics	
Population ¹	
Total Population in 2014	821,300
Change since 2010	26,075
Children under 5 yrs	56,983
Children under 15 yrs	166,728
K-12 Enrollment ²	128,111
Economics	
% of children under 18 living in poverty ³	19.3%
% of children under 6 w/	55.2 to 59%
all parents working ⁴	
Median Household Income ¹	\$58,520
Unemployment Rate ⁵	6.3%

Helping Families Find Child Care in 2015

In FY2015, Child Care Aware of Washington programs helped 16,027 families find child care providers matching their unique needs.

In Pierce County alone, we helped 2169 families with 3252 children in need of child care to search for matching providers 3182 times.





Compensation in 2012

Comparison of Average Annual Salary/Income ⁶			
Child Care Center Teacher	\$23,952		
Child Care Center Director	\$27,888		
Family Child Care Provider (Gross Earnings)	\$32,866		
K-12 Teacher ⁷	\$52,149		

Contact Child Care Aware of Washington

1551 Broadway, Ste 300 Tacoma, WA 98402 866.416.4321

Monthly Cost of Child Care in 2015

Centers	Median Cost	75th Percentile Cost	State Subsidy Rate	Median Cost as a % of Median Income
Infant	\$932	\$1,058	\$778	19%
Toddler	\$778	\$897	\$669	16%
Preschool	\$711	\$823	\$589	15%
School Age	\$477	\$589	\$523	10%

Family Child Care	Median Cost	75th Percentile Cost	State Subsidy Rate	Median Cost as a % of Median Income
Infant	\$737	\$802	\$645	15%
Toddler	\$693	\$758	\$561	14%
Preschool	\$624	\$652	\$533	13%
School Age	\$433	\$542	\$477	9%

Data Sources:

Most data is from Child Care Aware of Washington. More data and full citations are available at http://wa.childcareaware.org.

Note: Child care provider income is regional data, not county-specific. Pierce County is in DEL Region 5 which includes: Kitsap, Pierce.

^{*}Includes licensed child care (centers and family child care) and exempt school-age programs only

¹Washington State Office of Financial Management, 2014

²Office of the Superintendent Public Instruction, October Enrollment Report, 2014-2015

³U.S. Census Bureau Small Area Income and Poverty Estimates, 2013

⁴U.S. Census Bureau American Community Survey, 2013

⁵ Washington State Employment Security Department; U.S. BLS, Local Area Unemployment Statistics, 2015 (not seasonally-adjusted)

⁶Department of Early Learning & Washington State University, Washington State 2012 Child Care Survey

⁷Office of the Superintendent Public Instruction, K-12 Data and Reports Builder, 2012-2013