

Child Care in

Columbia County



January 2018

Child Care Aware of Washington

Child Care Aware of Washington provides thorough and independent information and support:

- For families seeking quality child care
- For child care programs seeking to improve quality and
 - For effective policymaking

Since 1989, our regional member programs and statewide Family Center have enhanced the quality of child care and helped families by:

- Delivering training, technical assistance, & consultation to child care providers
- Supplying families with consumer education & referrals for child care

(formerly the Washington State Child Care Resource & Referral Network)

Columbia County

is served locally by

Child Care Aware of Eastern Washington

a program of Community-Minded Enterprises

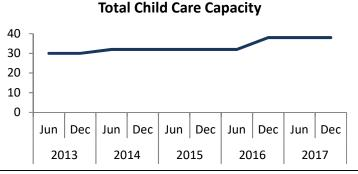
3307 E. 55th Ave.
Spokane, WA 99223
http://community-minded.org/childcare-aware-of-easternwashingtonearly-achievers/
800.446.2229

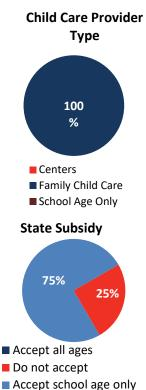
Trends in Child Care

In most parts of Washington, the number of child care providers and capacity for children declined several years ago, but since 2013 the number of providers has become more stable.

In Columbia County, the number of child care providers has increased from 3 with capacity for 30 children in 2013, to 4 providers with capacity for 38 children in December of 2017.*







Early Achievers

Early Achievers is Washington's **Quality Rating and Improvement System** (QRIS), which gives training, technical assistance, coaching, awards, scholarships, and other benefits to child care providers **to improve the quality of their care**.

Statewide, 3,921 child care providers participate in Early Achievers.

Approximately 70% of licensed child care providers in WA are enrolled in Early Achievers, serving 73,000 children*. Early Achievers provides families with valuable child care program quality rating information so they can make informed child care choices.


Early Achievers (QRIS	5)		
Participation			
Total	2		
Child Care Centers	0		
Family Child Care	1		
Head Start & State Preschool Sites	1		
Enrollment as of 3/	8/18		

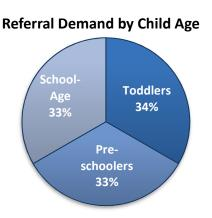
Demographics	
Population ¹	
Total Population in 2017	4,100
Change since 2013	-
Children under 5 yrs	199
Children under 15 yrs	638
K-12 Enrollment ²	416
Economics	
% of children under 18	23.8%
living in poverty ³	23.070
% of children under 6 w/	26.5 to 56.1%
all parents working ⁴	
Median Household Income ¹	\$39,807
Unemployment Rate ⁵	4.8%

Helping Families Find Child Care in 2017

In 2017, Child Care Aware of Washington programs helped 14,456 families find child care providers matching their unique needs.

In Columbia County alone, we helped 2 families with 3 children in need of child care to search for matching providers 3 times.





Compensation in 2014

Comparison of Average Annual		
Salary/Income ⁶		
Child Care Center Teacher	\$24,900	
Child Care Center Director	\$32,604	
Family Child Care Provider (Gross Earnings)	\$30,022	
K-12 Teacher (Statewide) ⁷	\$58,821	

Contact Child Care Aware of Washington

1001 Pacific Avenue Suite 400 Tacoma, WA 98402 253.533.6805

Monthly Cost of Child Care in 2017

Centers	Median Cost	75th Percentile Cost	State Subsidy Rate	Median Cost as a % of Median Income
Infant	child care cen	\$0	\$745	N/A
Toddler	child care cen	\$0	\$621	N/A
Preschool	child care cen	\$0	\$577	N/A
School Age	child care cen	\$0	\$510	N/A

	Family Child	Median Cost	75th Percentile	State Subsidy	Median Cost
	Care	ivieulan cost	Cost	Rate	as a % of Median Income
	Infant	\$542	\$607	\$678	16%
	Toddler	\$542	\$607	\$589	16%
	Preschool	\$542	\$631	\$540	16%
	School Age	\$282	\$282	\$496	8%

Data Sources:

Most data is from Child Care Aware of Washington. More data and full citations are available at http://wa.childcareaware.org.

Note: Child care provider income is regional data, not county-specific. Columbia County is in DEL Region 2 which includes: Benton, Columbia, Franklin, Kittitas, Walla Walla, Yakima.

7Office of the Superintendent Public Instruction, Historical Comparison of Statewide School District Personnel, 2016-2017

^{*}Includes licensed child care (centers and family child care) and exempt school-age programs only

¹ Washington State Office of Financial Management, 2016

²Office of the Superintendent Public Instruction, October Enrollment Report, 2016-2017

³U.S. Census Bureau Small Area Income and Poverty Estimates, 2015

⁴U.S. Census Bureau American Community Survey, 2015

⁵Washington State Employment Security Department; U.S. BLS, Local Area Unemployment Statistics, 2016 (not seasonally-adjusted)

⁶Department of Early Learning & Washington State University, Washington State 2015 Child Care Survey